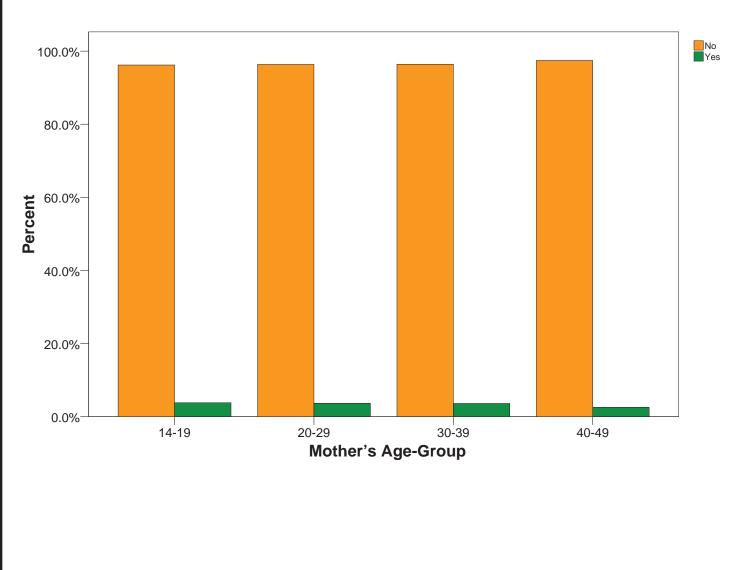
FIRST PREGNANCY WITH SINGLE LIVE BIRTH: BIRTH DEFECTS STRATIFIED BY MOTHER'S AGE-GROUP AT TIME OF BIRTH

			First Baby Hac	Birth Defects	
			No	Yes	Total
Age-Group	14-19	Count	6069	240	6309
		Percent	96.2%	3.8%	100.0%
	20-29	Count	12176	461	12637
		Percent	96.4%	3.6%	100.0%
	30-39	Count	1205	45	1250
		Percent	96.4%	3.6%	100.0%
	40-49	Count	38	1	39
		Percent	97.4%	2.6%	100.0%
Total		Count	19488	747	20235
		Percent	96.3%	3.7%	100.0%

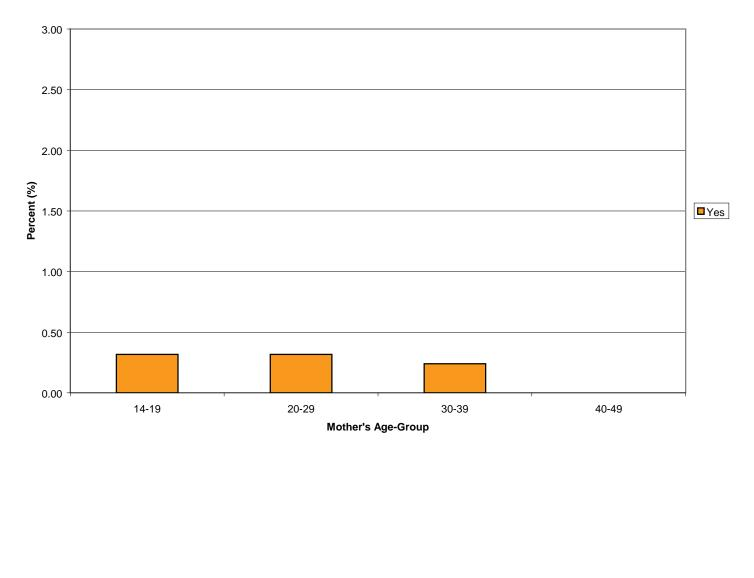
FIRST PREGNANCY WITH SINGLE LIVE BIRTH: BIRTH DEFECTS STRATIFIED BY MOTHER'S AGE-GROUP AT TIME OF BIRTH



FIRST PREGNANCY WITH SINGLE LIVE BIRTH: CLUB FOOT STRATIFIED BY MOTHER'S AGE-GROUP AT TIME OF BIRTH

	No		Ye	Yes		al 🛛
Age-Group	Count	Percent	Count	Percent	Count	Percent
14-19	6289	99.68	20	0.32	6309	100
20-29	12597	99.68	40	0.32	12637	100
30-39	1247	99.76	3	0.24	1250	100
40-49	39	100.00	0	0.00	39	100
Total	20172	99.69	63	0.31	20235	100

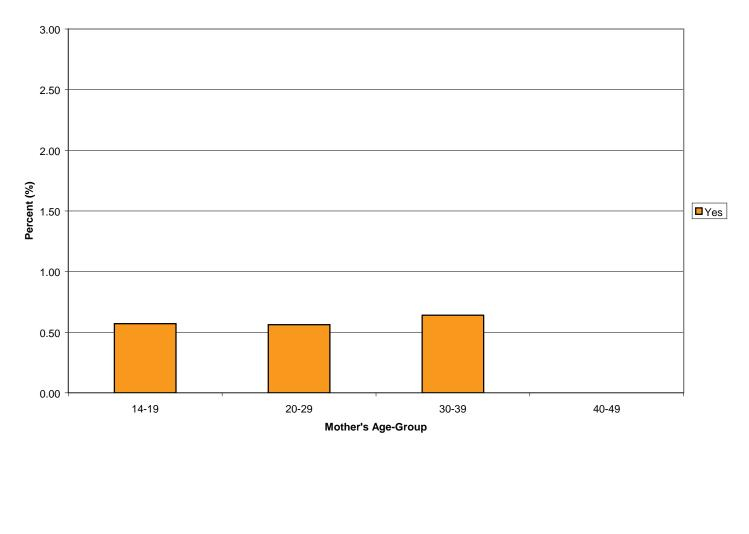
FIRST PREGNANCY WITH SINGLE LIVE BIRTH: CLUB FOOT STRATIFIED BY MOTHER'S AGE-GROUP AT TIME OF BIRTH



FIRST PREGNANCY WITH SINGLE LIVE BIRTH: CONGENITAL HEART DISEASE STRATIFIED BY MOTHER'S AGE-GROUP AT TIME OF BIRTH

	No		Y	′es	Total	
Age-Group	Count	Percent	Count	Percent	Count	Percent
14-19	6273	99.43	36	0.57	6309	100
20-29	12566	99.44	71	0.56	12637	100
30-39	1242	99.36	8	0.64	1250	100
40-49	39	100.00	0	0.00	39	100
Total	20120	99.43	115	0.57	20235	100

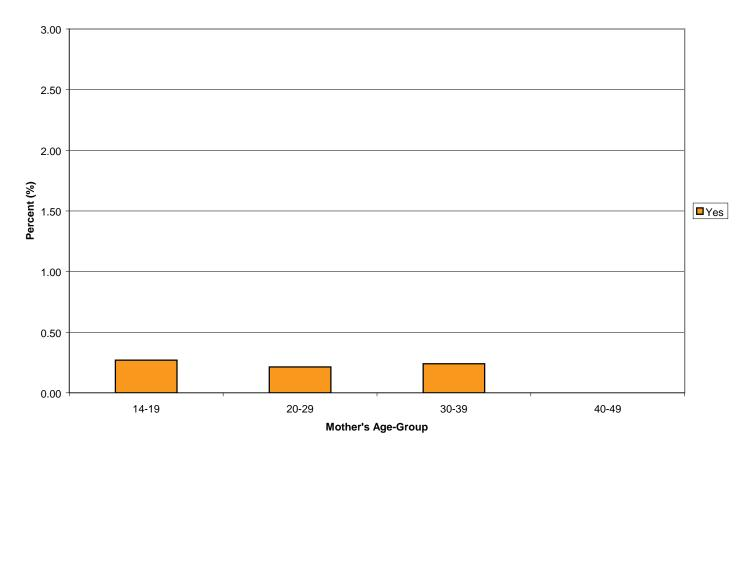
FIRST PREGNANCY WITH SINGLE LIVE BIRTH: CONGENITAL HEART DISEASE STRATIFIED BY MOTHER'S AGE-GROUP AT TIME OF BIRTH



FIRST PREGNANCY WITH SINGLE LIVE BIRTH: EYE DEFECTS STRATIFIED BY MOTHER'S AGE-GROUP AT TIME OF BIRTH

	No		Y	Yes		tal
Age-Group	Count	Percent	Count	Percent	Count	Percent
14-19	6292	99.73	17	0.27	6309	100
20-29	12610	99.79	27	0.21	12637	100
30-39	1247	99.76	3	0.24	1250	100
40-49	39	100.00	0	0.00	39	100
Total	20188	99.77	47	0.23	20235	100

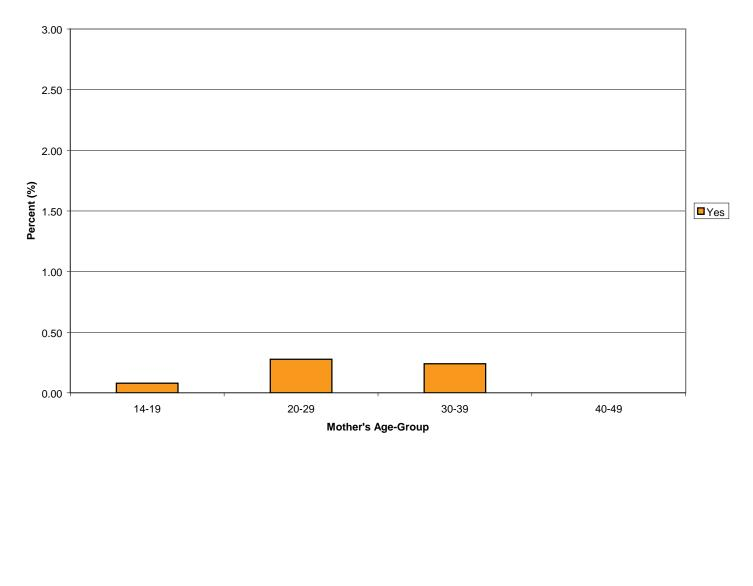
FIRST PREGNANCY WITH SINGLE LIVE BIRTH: EYE DEFECTS STRATIFIED BY MOTHER'S AGE-GROUP AT TIME OF BIRTH



FIRST PREGNANCY WITH SINGLE LIVE BIRTH: GENITAL AND URINARY DEFECTS STRATIFIED BY MOTHER'S AGE-GROUP AT TIME OF BIRTH

	No		Ye	Yes		tal
Age-Group	Count	Percent	Count	Percent	Count	Percent
14-19	6304	99.92	5	0.08	6309	100
20-29	12602	99.72	35	0.28	12637	100
30-39	1247	99.76	3	0.24	1250	100
40-49	39	100.00	0	0.00	39	100
Total	20192	99.79	43	0.21	20235	100

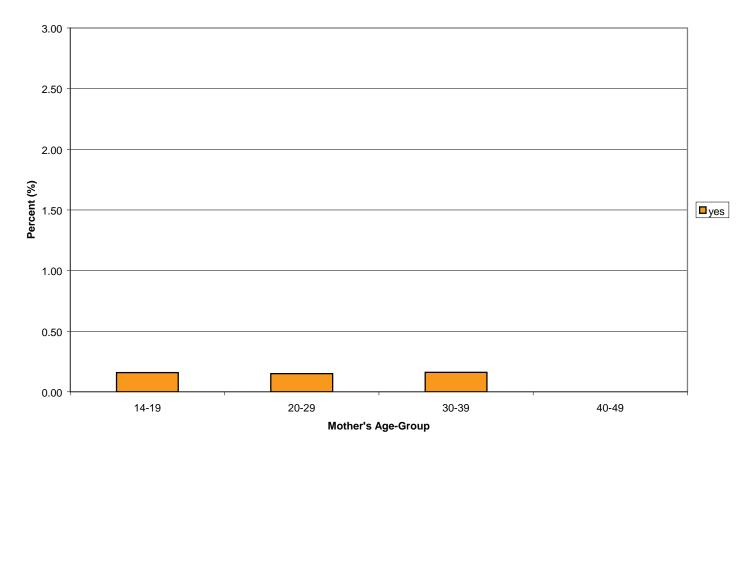
FIRST PREGNANCY WITH SINGLE LIVE BIRTH: GENITAL AND URINARY DEFECTS STRATIFIED BY MOTHER'S AGE-GROUP AT TIME OF BIRTH



FIRST PREGNANCY WITH SINGLE LIVE BIRTH: ORAL CLEFT STRATIFIED BY MOTHER'S AGE-GROUP AT TIME OF BIRTH

	No		Y	Yes		tal
Age-Group	Count	Percent	Count	Percent	Count	Percent
14-19	6299	99.84	10	0.16	6309	100
20-29	12618	99.85	19	0.15	12637	100
30-39	1248	99.84	2	0.16	1250	100
40-49	39	100.00	0	0.00	39	100
Total	20204	99.85	31	0.15	20235	100

FIRST PREGNANCY WITH SINGLE LIVE BIRTH: ORAL CLEFT STRATIFIED BY MOTHER'S AGE-GROUP AT TIME OF BIRTH



FIRST PREGNANCY WITH SINGLE LIVE BIRTH: NOSE DEFECTS STRATIFIED BY MOTHER'S AGE-GROUP AT TIME OF BIRTH

	No		Ye	Yes		al 🛛
Age-Group	Count	Percent	Count	Percent	Count	Percent
14-19	6305	99.94	4	0.06	6309	100
20-29	12632	99.96	5	0.04	12637	100
30-39	1250	100.00	0	0.00	1250	100
40-49	39	100.00	0	0.00	39	100
Total	20226	99.96	9	0.04	20235	100

FIRST PREGNANCY WITH SINGLE LIVE BIRTH: SPINA BIFIDA STRATIFIED BY MOTHER'S AGE-GROUP AT TIME OF BIRTH

	No		Ye	Yes		al
Age-Group	Count	Percent	Count	Percent	Count	Percent
14-19	6304	99.92	5	0.08	6309	100
20-29	12627	99.92	10	0.08	12637	100
30-39	1249	99.92	1	0.08	1250	100
40-49	39	100.00	0	0.00	39	100
Total	20219	99.92	16	0.08	20235	100