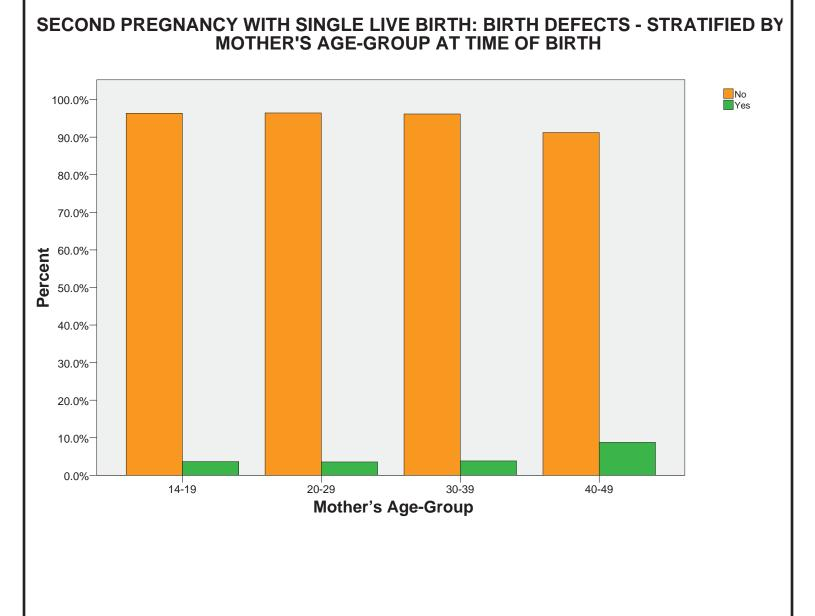
SECOND PREGNANCY WITH SINGLE LIVE BIRTH: BIRTH DEFECTS STRATIFIED BY MOTHER'S AGE-GROUP AT TIME OF BIRTH

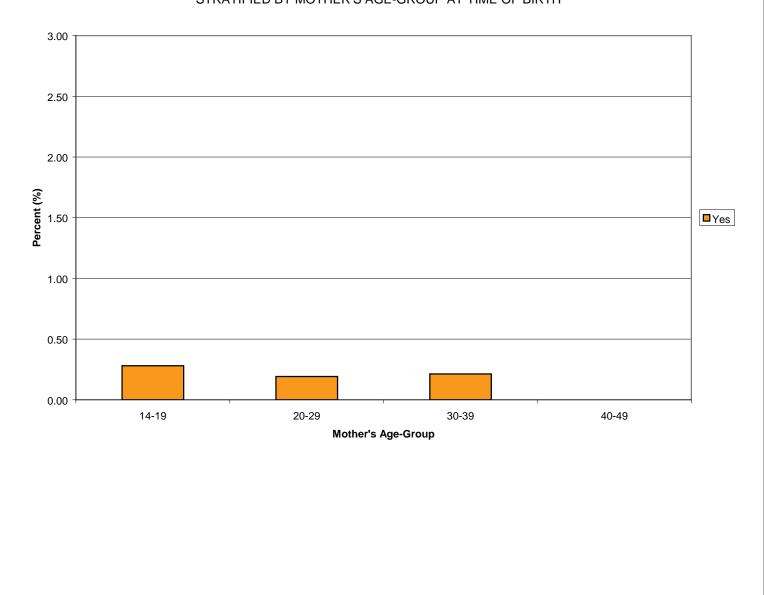
			Had Birth Defects		
			No	Yes	Total
MothersAgeGroup	14-19	Count	1372	52	1424
		Percent	96.3%	3.7%	100.0%
	20-29	Count	12069	446	12515
		Percent	96.4%	3.6%	100.0%
	30-39	Count	2259	90	2349
		Percent	96.2%	3.8%	100.0%
	40-49	Count	52	5	57
		Percent	91.2%	8.8%	100.0%
Total		Count	15752	593	16345
		Percent	96.4%	3.6%	100.0%



SECOND PREGNANCY WITH SINGLE LIVE BIRTH: CLUB FOOT STRATIFIED BY MOTHER'S AGE-GROUP AT TIME OF BIRTH

	No		Ye	Yes		tal
Age-Group	Count	Percent	Count	Percent	Count	Percent
14-19	1420	99.72	4	0.28	1424	100.00
20-29	12491	99.81	24	0.19	12515	100.00
30-39	2344	99.79	5	0.21	2349	100.00
40-49	57	100.00	0	0.00	57	100.00
Total	16312	99.80	33	0.20	16345	100.00

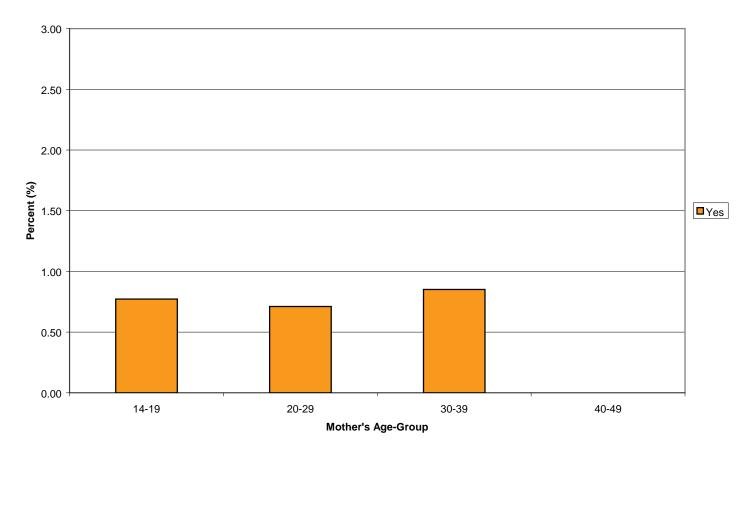
SECOND PREGNANCY WITH SINGLE LIVE BIRTH: CLUB FOOT STRATIFIED BY MOTHER'S AGE-GROUP AT TIME OF BIRTH



SECOND PREGNANCY WITH SINGLE LIVE BIRTH: CONGENITAL HEART DISEASE STRATIFIED BY MOTHER'S AGE-GROUP AT TIME OF BIRTH

	No		Ye	Yes		tal
Age-Group	Count	Percent	Count	Percent	Count	Percent
14-19	1413	99.23	11	0.77	1424	100.00
20-29	12426	99.29	89	0.71	12515	100.00
30-39	2329	99.15	20	0.85	2349	100.00
40-49	57	100.00	0	0.00	57	100.00
Total	16225	99.27	120	0.73	16345	100.00



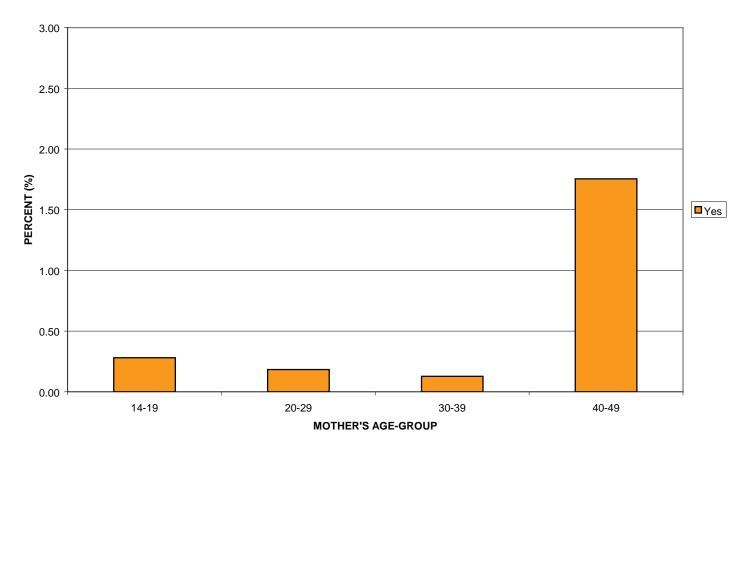


SECOND PREGNANCY WITH SINGLE LIVE BIRTH: EYE DEFECTS STRATIFIED BY MOTHER'S AGE-GROUP AT TIME OF BIRTH

	No		Ye	Yes		tal
Age-Group	Count	Percent	Count	Percent	Count	Percent
14-19	1420	99.72	4	0.28	1424	100.00
20-29	12492	99.82	23	0.18	12515	100.00
30-39	2346	99.87	3	0.13	2349	100.00
40-49	56	98.25	1	1.75	57	100.00
Total	16314	99.81	31	0.19	16345	100.00

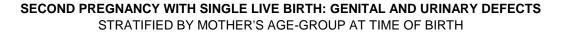
SECOND PREGNANCY WITH SINGLE LIVE BIRTH: EYE DEFECTS

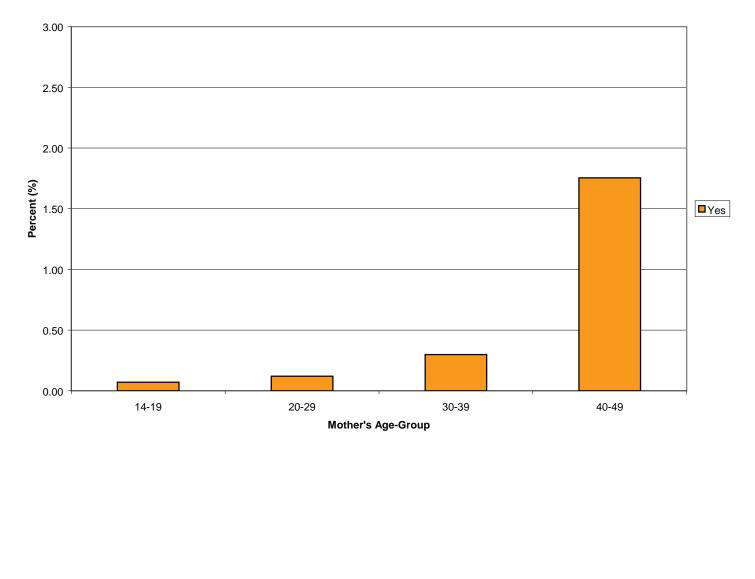
STRATIFIED BY MOTHER'S AGE-GROUP AT TIME OF BIRTH



SECOND PREGNANCY WITH SINGLE LIVE BIRTH: GENITAL AND URINARY DEFECTS STRATIFIED BY MOTHER'S AGE-GROUP AT TIME OF BIRTH

	No		Ye	es	Total	
Age-Group	Count	Percent	Count	Percent	Count	Percent
14-19	1423	99.93	1	0.07	1424	100.00
20-29	12500	99.88	15	0.12	12515	100.00
30-39	2342	99.70	7	0.30	2349	100.00
40-49	56	98.25	1	1.75	57	100.00
Total	16321	99.85	24	0.15	16345	100.00



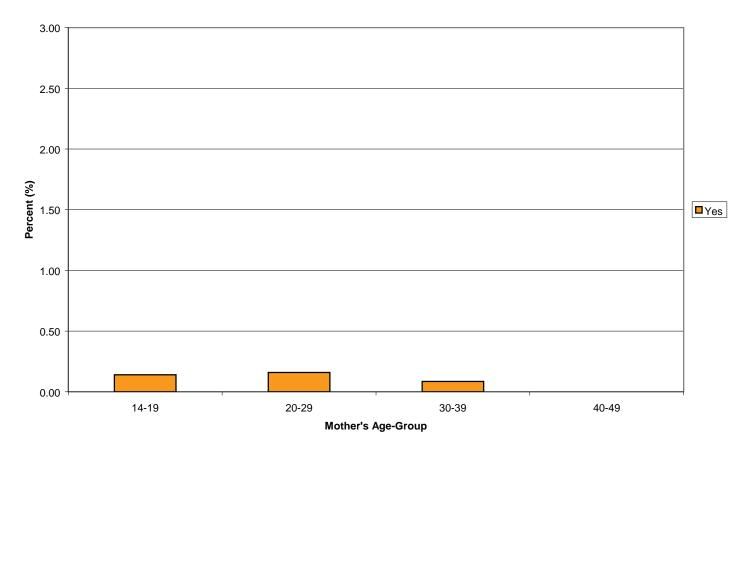


SECOND PREGNANCY WITH SINGLE LIVE BIRTH: ORAL CLEFT STRATIFIED BY MOTHER'S AGE-GROUP AT TIME OF BIRTH

	No		Ye	Yes		tal
Age-Group	Count	Percent	Count	Percent	Count	Percent
14-19	1422	99.86	2	0.14	1424	100.00
20-29	12495	99.84	20	0.16	12515	100.00
30-39	2347	99.91	2	0.09	2349	100.00
40-49	57	100.00	0	0.00	57	100.00
Total	16321	99.85	24	0.15	16345	100.00

SECOND PREGNANCY WITH SINGLE LIVE BIRTH: ORAL CLEFT

STRATIFIED BY MOTHER'S AGE-GROUP AT TIME OF BIRTH



SECOND PREGNANCY WITH SINGLE LIVE BIRTH: NOSE DEFECTS STRATIFIED BY MOTHER'S AGE-GROUP AT TIME OF BIRTH

	No		Ye	Yes		tal
Age-Group	Count	Percent	Count	Percent	Count	Percent
14-19	1424	100.00	0	0.00	1424	100.00
20-29	12513	99.98	2	0.02	12515	100.00
30-39	2349	100.00	0	0.00	2349	100.00
40-49	57	100.00	0	0.00	57	100.00
Total	16343	99.99	2	0.01	16345	100.00

SECOND PREGNANCY WITH SINGLE LIVE BIRTH: SPINA BIFIDA STRATIFIED BY MOTHER'S AGE-GROUP AT TIME OF BIRTH

	No		Ye	es	Total	
Age-Group	Count	Percent	Count	Percent	Count	Percent
14-19	1423	99.93	1	0.07	1424	100.00
20-29	12503	99.90	12	0.10	12515	100.00
30-39	2346	99.87	3	0.13	2349	100.00
40-49	57	100.00	0	0.00	57	100.00
Total	16329	99.90	16	0.10	16345	100.00