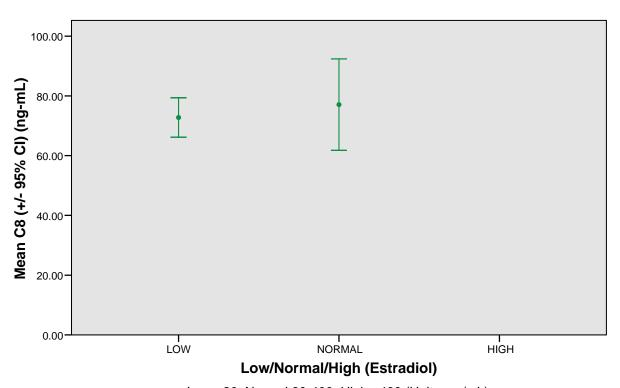
Serum C8 By Estradiol Levels In Females <10 Years Of Age C8 (ng-mL)

| Estradiol | N    | Mean    |
|-----------|------|---------|
| LOW       | 1391 | 72.7642 |
| NORMAL    | 234  | 77.0799 |
| Total     | 1625 | 73.3857 |

## Serum C8 By Estradiol Levels In Females <10 Years Of Age

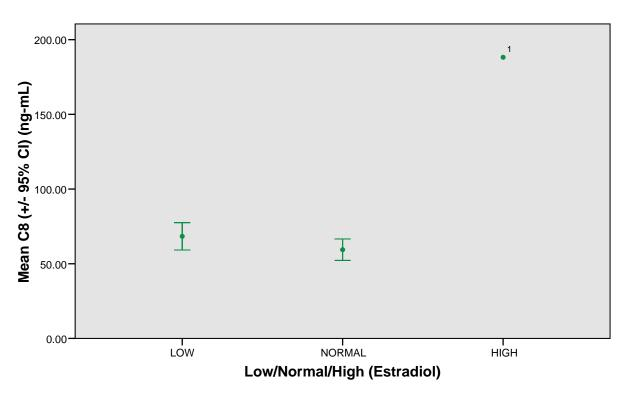


Low <20, Normal 20-400, High >400 (Units: pg/mL) Source: http://www.nlm.nih.gov/medlineplus/ency/article/003711.htm

Serum C8 By Estradiol Levels In Females 10-12 Years Of Age C8 (ng-mL)

| Estradiol | N    | Mean     |
|-----------|------|----------|
| LOW       | 435  | 68.3453  |
| NORMAL    | 657  | 59.4166  |
| HIGH      | 1    | 188.2000 |
| Total     | 1093 | 63.0879  |

# Serum C8 By Estradiol Levels In Females 10-12 Years Of Age



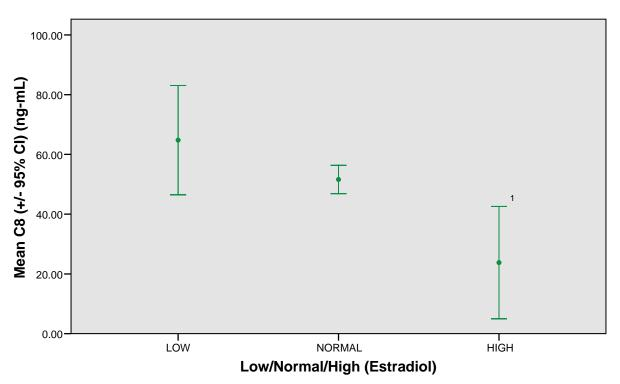
Low <20, Normal 20-401, High >401 (Units: pg/mL) Source: http://www.nlm.nih.gov/medlineplus/ency/article/003711.htm

<sup>1</sup> Note, very small sample size.

Serum C8 By Estradiol Levels In Females 13-15 Years Of Age C8 (ng-mL)

| Estradiol | N    | Mean    |
|-----------|------|---------|
| LOW       | 170  | 64.7706 |
| NORMAL    | 1166 | 51.5953 |
| HIGH      | 8    | 23.7875 |
| Total     | 1344 | 53.0963 |

### Serum C8 By Estradiol Levels In Females 13-15 Years Of Age



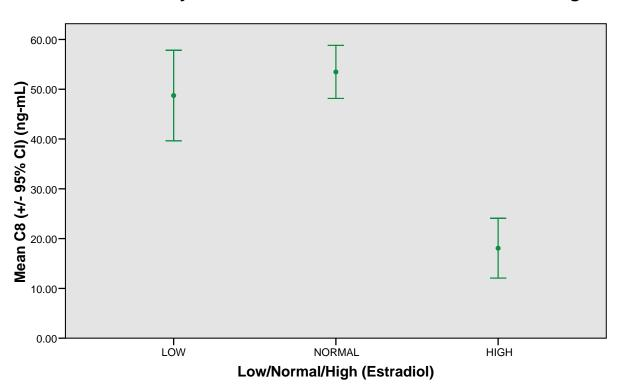
Low <20, Normal 20-402, High >402 (Units: pg/mL) Source: http://www.nlm.nih.gov/medlineplus/ency/article/003711.htm

<sup>&</sup>lt;sup>1</sup> Note, very small sample size.

Serum C8 By Estradiol Levels In Females 16-18 Years Of Age C8 (ng-mL)

| Estradiol | N    | Mean    |
|-----------|------|---------|
| LOW       | 353  | 48.7263 |
| NORMAL    | 1130 | 53.4728 |
| HIGH      | 40   | 18.0725 |
| Total     | 1523 | 51.4429 |

Serum C8 By Estradiol Levels In Females 16-18 Years Of Age

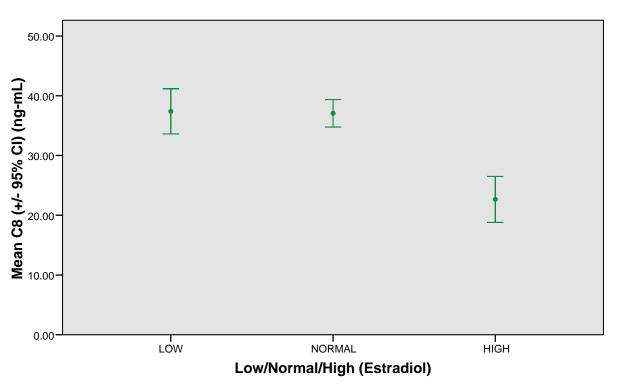


Low <20, Normal 20-403, High >403 (Units: pg/mL) Source: http://www.nlm.nih.gov/medlineplus/ency/article/003711.htm

Serum C8 By Estradiol Levels In Females 19-25 Years Of Age C8 (ng-mL)

| Estradiol | N    | Mean    |
|-----------|------|---------|
| LOW       | 826  | 37.3889 |
| NORMAL    | 2592 | 37.0599 |
| HIGH      | 281  | 22.6555 |
| Total     | 3699 | 36.0391 |

Serum C8 By Estradiol Levels In Females 19-25 Years Of Age

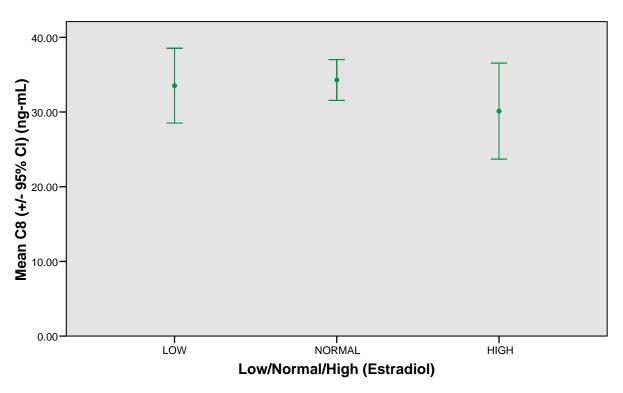


Low <20, Normal 20-404, High >404 (Units: pg/mL) Source: http://www.nlm.nih.gov/medlineplus/ency/article/003711.htm

Serum C8 By Estradiol Levels In Females 26-30 Years Of Age C8 (ng-mL)

| Estradiol | N    | Mean    |
|-----------|------|---------|
| LOW       | 414  | 33.5300 |
| NORMAL    | 2026 | 34.2864 |
| HIGH      | 204  | 30.1191 |
| Total     | 2644 | 33.8464 |

Serum C8 By Estradiol Levels In Females 26-30 Years Of Age

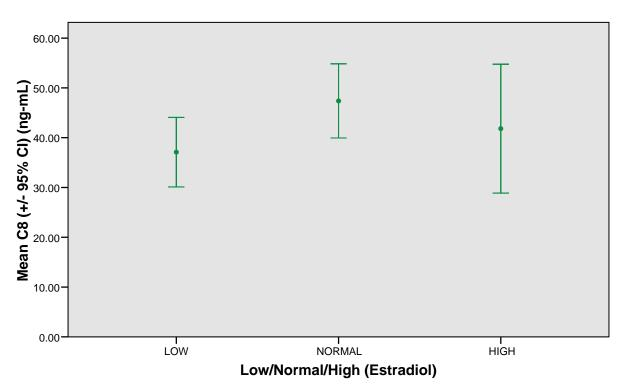


Low <20, Normal 20-405, High >405 (Units: pg/mL) Source: http://www.nlm.nih.gov/medlineplus/ency/article/003711.htm

Serum C8 By Estradiol Levels In Females 31-35 Years Of Age C8 (ng-mL)

| Estradiol | N    | Mean    |
|-----------|------|---------|
| LOW       | 378  | 37.0929 |
| NORMAL    | 2405 | 47.3876 |
| HIGH      | 121  | 41.8190 |
| Total     | 2904 | 45.8155 |

Serum C8 By Estradiol Levels In Females 31-35 Years Of Age

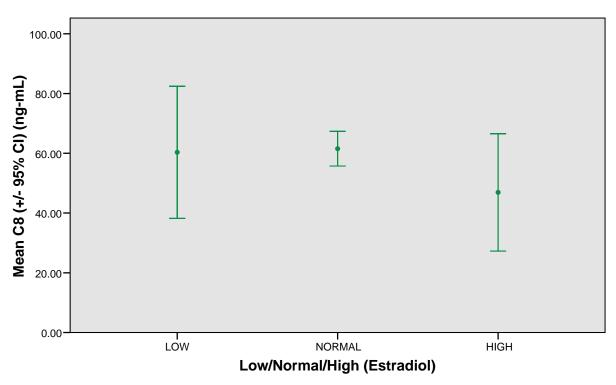


Low <20, Normal 20-406, High >406 (Units: pg/mL) Source: http://www.nlm.nih.gov/medlineplus/ency/article/003711.htm

Serum C8 By Estradiol Levels In Females 36-40 Years Of Age C8 (ng-mL)

| Estradiol | N    | Mean    |
|-----------|------|---------|
| LOW       | 370  | 60.3246 |
| NORMAL    | 2462 | 61.5370 |
| HIGH      | 50   | 46.9080 |
| Total     | 2882 | 61.1275 |

Serum C8 By Estradiol Levels In Females 36-40 Years Of Age

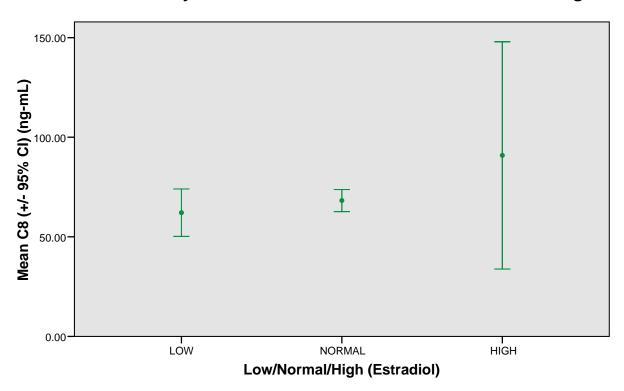


Low <20, Normal 20-407, High >407 (Units: pg/mL) Source: http://www.nlm.nih.gov/medlineplus/ency/article/003711.htm

Serum C8 By Estradiol Levels In Females 41-45 Years Of Age C8 (ng-mL)

| Estradiol | N    | Mean    |
|-----------|------|---------|
| LOW       | 469  | 62.1227 |
| NORMAL    | 2718 | 68.2273 |
| HIGH      | 36   | 90.8861 |
| Total     | 3223 | 67.5921 |

Serum C8 By Estradiol Levels In Females 41-45 Years Of Age

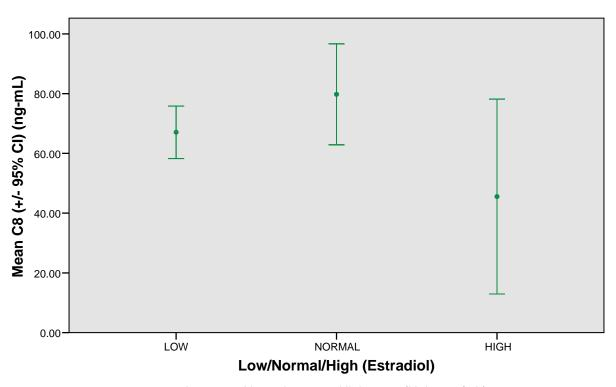


Low <20, Normal 20-408, High >408 (Units: pg/mL) Source: http://www.nlm.nih.gov/medlineplus/ency/article/003711.htm

Serum C8 By Estradiol Levels In Females 46-50 Years Of Age C8 (ng-mL)

| Estradiol | N    | Mean    |
|-----------|------|---------|
| LOW       | 880  | 67.0623 |
| NORMAL    | 2230 | 79.7686 |
| HIGH      | 30   | 45.5533 |
| Total     | 3140 | 75.8807 |

Serum C8 By Estradiol Levels In Females 46-50 Years Of Age

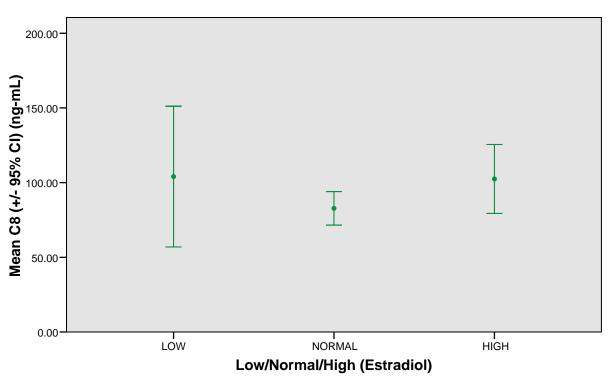


Low <20, Normal 20-409, High >409 (Units: pg/mL) Source: http://www.nlm.nih.gov/medlineplus/ency/article/003711.htm

Serum C8 By Estradiol Levels In Females 51-55 Years Of Age C8 (ng-mL)

| Estradiol | N    | Mean     |
|-----------|------|----------|
| LOW       | 185  | 104.0416 |
| NORMAL    | 1561 | 82.7811  |
| HIGH      | 955  | 102.4661 |
| Total     | 2701 | 91.1974  |

Serum C8 By Estradiol Levels In Females 51-55 Years Of Age

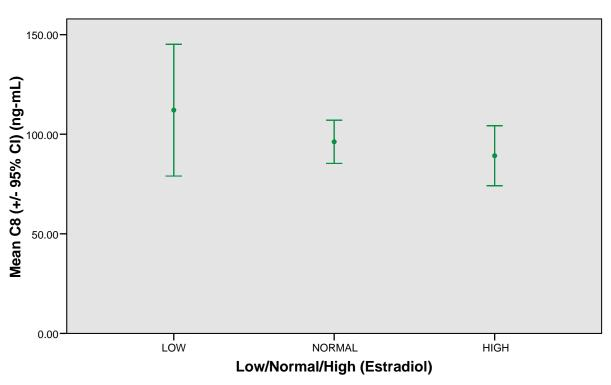


Low <5, Normal 5-25, High >25 (Units: pg/mL) Source: http://www.nlm.nih.gov/medlineplus/ency/article/003711.htm

Serum C8 By Estradiol Levels In Females 56-60 Years Of Age C8 (ng-mL)

| Estradiol | N    | Mean     |
|-----------|------|----------|
| LOW       | 146  | 112.0932 |
| NORMAL    | 1658 | 96.1970  |
| HIGH      | 609  | 89.2144  |
| Total     | 2413 | 95.3965  |

# Serum C8 By Estradiol Levels In Females 56-60 Years Of Age

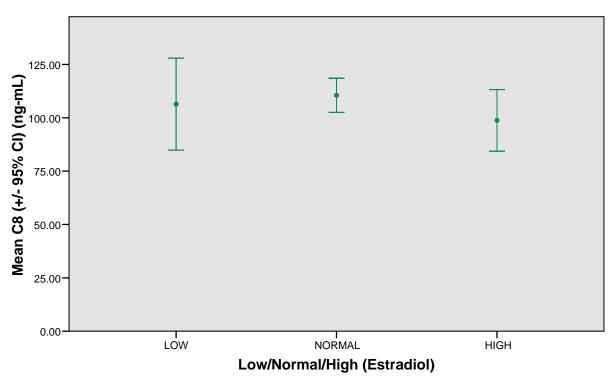


Low <5, Normal 5-26, High >26 (Units: pg/mL) Source: http://www.nlm.nih.gov/medlineplus/ency/article/003711.htm

Serum C8 By Estradiol Levels In Females 61-70 Years Of Age C8 (ng-mL)

| Estradiol | N    | Mean     |
|-----------|------|----------|
| LOW       | 292  | 106.3861 |
| NORMAL    | 2333 | 110.5473 |
| HIGH      | 599  | 98.8012  |
| Total     | 3224 | 107.9881 |

Serum C8 By Estradiol Levels In Females 61-70 Years Of Age

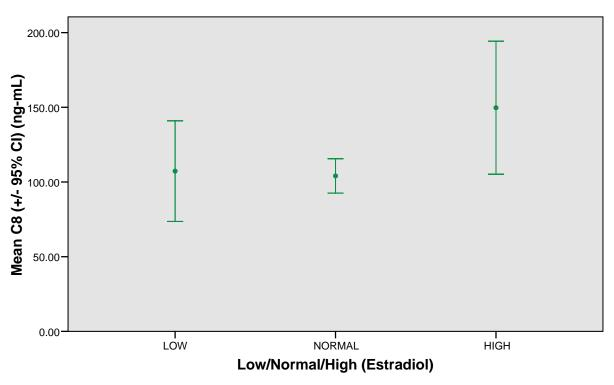


Low <5, Normal 5-27, High >27 (Units: pg/mL) Source: http://www.nlm.nih.gov/medlineplus/ency/article/003711.htm

Serum C8 By Estradiol Levels In Females 71-80 Years Of Age C8 (ng-mL)

| Estradiol | N    | Mean     |
|-----------|------|----------|
| LOW       | 158  | 107.2734 |
| NORMAL    | 1186 | 104.0682 |
| HIGH      | 162  | 149.7160 |
| Total     | 1506 | 109.3148 |

Serum C8 By Estradiol Levels In Females 71-80 Years Of Age

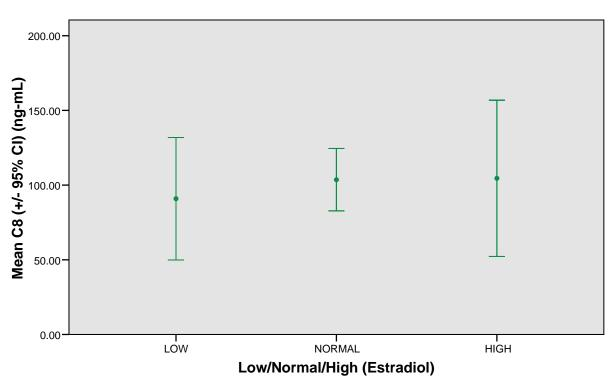


Low <5, Normal 5-28, High >28 (Units: pg/mL) Source: http://www.nlm.nih.gov/medlineplus/ency/article/003711.htm

Serum C8 By Estradiol Levels In Females >=81 Years Of Age C8 (ng-mL)

| Estradiol | N   | Mean     |
|-----------|-----|----------|
| LOW       | 64  | 90.8766  |
| NORMAL    | 382 | 103.6186 |
| HIGH      | 42  | 104.5274 |
| Total     | 488 | 102.0257 |

### Serum C8 By Estradiol Levels In Females >=81 Years Of Age



Low <5, Normal 5-29, High >29 (Units: pg/mL) Source: http://www.nlm.nih.gov/medlineplus/ency/article/003711.htm

| Th<br>se<br>cli<br>of<br>ar<br>re | he WVU website is a communication vehicle to depict associations or their absence for public use. hese tables and graphs show many comparisons between lab tests and corresponding population erum PFOA (C8) levels. When it appears that there is a clear relationship between serum C8 and a inical laboratory value, the meaning of that relationship still requires thought and discussion. Some the relationships, while real, are weak and not likely to be important. Several are strong, interesting and potentially important, and none of them can be taken to show an etiologic (cause and effect) elationship or its absence without more work. When it comes to causes, scientists interpret these reliminary data with deference to additional work that needs to be done. |
|-----------------------------------|--|
|                                   | hese data concerning associations are for public use. They will receive additional collaborative work in eer review format. We hope they prompt public curiosity and suggestions of interested scientists.   |
|                                   |  |
|                                   |  |
|                                   |  |
|                                   |  |
|                                   |  |
|                                   |  |
|                                   |  |
|                                   |  |
|                                   |  |
|                                   |  |
|                                   |  |
|                                   |  |
|                                   |  |
|                                   |  |